



ENTERING AND EXITING



- Gate Keys
- Must wear name badge
- Open Hours

ROADS AND PATHWAYS



- 15 mph speed limit
- Dust control
- Notification of road in need of repair

THE PIT AREA



- Flammable Items
- Clean Up
- Be careful on windy days
- Velcro tie down restraints
- Tables are not reserved

LARGE PLANE RESTRAINTS



- Nitro/Gas tables
- Sullivan Tail Anchors
- Rope Restraints

BATTERY CHARGING STATION



- Opening and Lock Up
 - Combination on the back of your badge
 - Last person to leave locks up
- Proper charge rates

SOLAR CHARGING SAFETY

- Observe maximum charge rates
- Larger batteries (6S) should be charged at home, bring a generator, or charge on your car battery
- Solar battery charging is designed for small battery charging and topping off lightly discharged batteries.

25	4.0 Amps Charge Rate
35	4.0 Amps Charge Rate
45	3.0 Amps Charge Rate
55	2.5 Amps Charge Rate
65	2.0 Amps Charge Rate

- Do not install higher current rated fuses.
- Watch the battery voltage on the right meter. Terminate all charging if it falls to 11.5 volts.
- Observe polarity: Red is positive (+) Black is negative (-).
- Be mindful of your charger especially if others are waiting to charge.
- In case of problems, notify a PRCF Board Member. Do not open the charge panel.

DAMAGED BATTERY DISPOSAL



- Take old and damaged batteries home with you to be fully discharged before disposal
 - Home Depot an Lowes have free battery disposal stations
- There is an orange brine-filled battery disposal bucket at the field to be used when necessary

FLIGHT LINE



- Pilot Stations
 - Maximum number of pilots
- Warm Up and Tuning

FLIGHT LINE CALL OUTS



- Coming Out (Taxiing)
- Taking Off
- Pattern
- Boundaries
- Low Pass
- Touch and Go
- Landing
- Opposite direction to normal pattern

ANNOUNCING YOUR INTENTIONS



- Make it LOUD
- Confirm that you heard
- Ask for clarification if not heard

PRE-FLIGHT CHECKS

- Proper Model Selection On Transmitter
- Transmitter on first, then aircraft receiver
- Aircraft off first, then transmitter
- Full Battery and Fuel Tank
- Proper control surface orientation with transmitter
- Range Check

GETTING READY FOR TAKEOFF



- Approaching the line
 - Aircraft staging prior to flight
- Checking the flight envelope
- Check with other pilots for entry into the airspace
- Announcing coming out and takeoff
 - Give verbal acknowledgement

NITRO AND GAS SOUND LEVELS



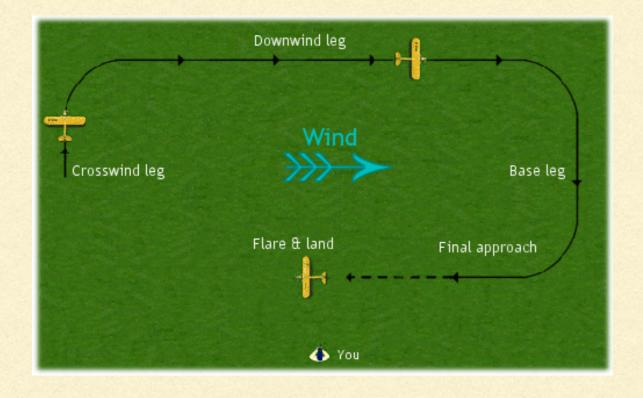
- 98 decibels at 25 feet
- Most nitro/gas flying after 9 AM

TAKING OFF



- West of the white line on runway
- Within field boundaries
 - Orange Flags
 - Pits
 - Jungle
 - NO Freeway Overflight
- Power Lines

GETTING READY FOR LANDING



- Announcing intent to land
- Proper Pattern
 - Downwind
 - Base
 - Final
- Right of Way
 - Sailplanes
 - Low Fuel

LANDING APPROACH



- In the pattern
- Announce on Crosswind or Downwind leg
- Follow Mountain Ridge Tops on Base for proper elevation on approach
- Align with the angled road for final approach

CAMPING AT THE FIELD



- 72 hour limit except during events
- No dumping of water or holding tanks
- Open 24/7

PALOMAR DOLLARS



- Members earn discounts for full price memberships by volunteering for work at the field
- See any Board Member or work crew leader to have your time recognized
- You earn a credit towards your annual membership

ACCIDENT RESOLUTION



- If there are crashes or mid-air collisions that can not be resolved between the pilots, contact the club Safety Officer (currently Jim Christy)
- In the event of a crash, immediately disconnect aircraft battery and remove when necessary to prevent fire


GUESTS AND VISITORS

- All guests must stay behind the chain link fence in the pit area unless accompanied by a club pilot
- Children under 12 must be accompanied by an adult at all times
- Buddy boxing a non-AMA pilot is allowed but the Master Pilot must be well qualified
- Introduce yourself and prepare to answer questions for all visitors

PORTA-POTTY AND TRASH

- Trash and Porta-potty are serviced each week
- Put your larger items in the dumpster
- Help emptying trash if the pit area cans are full
- Use the blue recycling bin for cans and bottles

THE JUNGLE



- It's just not worth it to try and retrieve your plane!
- The club is **not responsible** if you choose to enter the jungle! Think twice before trying to retrieve aircraft from the jungle
- Take a buddy with you
- Maintain phone or radio content
- Be aware of poison ivy and snakes

CLUB EVENTS

- Monthly Meetings
 - Third Thursdays or at the Field on third Saturdays
- Barbecues
- Campouts and Night Flies
- Aerotow
- Trifecta Combat
- Jets
- Warplanes
- Helicopter Fun Fly

SAFETY IS EVERYONE'S RESPONSIBILITY

- If you see a problem, address it
- If you can't get a problem corrected, see a club Officer or Board member

VOLUNTEERING



- The club always needs assistance from its members
 - Cleanup
 - Handyman
 - Board or Officer Positions
 - Article writing
 - Photography
 - Cookout Assistance



